


- ^{7.} at/ate
- 1. Look at the picture for clues
- 2. Think about what makes sense
- 3. Go back and reread
- 4. Look at the letter clues
- 5. Find word parts or chunks you know
- 6. Skip the word, read on, then go back.
- 7. Flip the letter sound

Images 1-6 used with permission from *Catching Readers Before They Fall*, Pat Johnson & Katie Keier, 2010.

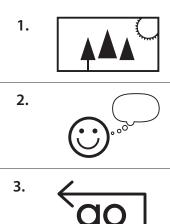






- 1. Look at the picture for clues
- 2. Think about what makes sense
- 3. Go back and reread
- 4. Look at the letter clues
- 5. Find word parts or chunks you know
- 6. Skip the word, read on, then go back.
- 7. Flip the letter sound

Images 1-6 used with permission from *Catching Readers Before They Fall*, Pat Johnson & Katie Keier, 2010.



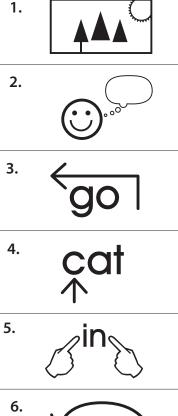






- 1. Look at the picture for clues
- 2. Think about what makes sense
- 3. Go back and reread
- 4. Look at the letter clues
- 5. Find word parts or chunks you know
- 6. Skip the word, read on, then go back.
- 7. Flip the letter sound

Images 1-6 used with permission from *Catching Readers Before They Fall*, Pat Johnson & Katie Keier, 2010.

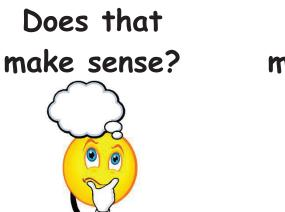






- 1. Look at the picture for clues
- 2. Think about what makes sense
- 3. Go back and reread
- 4. Look at the letter clues
- 5. Find word parts or chunks you know
- 6. Skip the word, read on, then go back.
- 7. Flip the letter sound

Images 1-6 used with permission from *Catching Readers Before They Fall*, Pat Johnson & Katie Keier, 2010.







Does that make sense?



Does that sound right?



Does that sound right?



Does that sound right?

Does that sound right?



Does that look right?



Does that look right?



Does that look right?



Does that look right?

